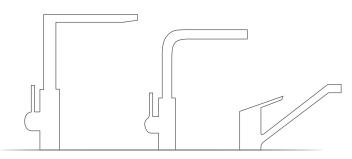





YOUR KITCHEN. YOUR PASSION. YOUR LIFESTYLE.





HANSA -THERE IS MORE TO

Excellent product quality is created when every detail is considered important, is well-thought-out, offers noticeable benefits. At Hansa, this is evident due to the many technical characteristics and special features that make every single fitting unique. To make it easy for you to find the most important arguments, we have represented these in the form of pictograms for each range of fittings. At least one product of this series has the allocated characteristics.

| Ecology: | Ecology: |
|--|--|
| Flow limitation, saving and comfort zones, and other, in some cases, | Consumes up to 50 % less water and energy* due to individually adjustable water saving functions. |
| individually adjustable options for | Restriction of the flow rate to 9 l/min (indicated by the product) |
| optimising water and energy consumption. | and intelligent stream formation ensure optimised water consumption with full comfort. |

Comfort:

Features that make operation of the

fitting and use of water easier and

Product characteristics that may

be crucial for the suitability of the individual planning situation.

particularly pleasant.

| (| Comfort: | |
|---|----------|--|
| | (C) | Particularly silent. Fitting fulfils the strict conditions under noise protection class 1. |
| [| | More flexibility thanks to changeable or detachable spout. |
| | Ø | Precise operability thanks to limited swivel radius of the spout. |
| | 360 | Flexible usability thanks to free swivel radius of the spout. |
| | | Surface finishes are available in various colours and materials. |
| | FZ. | More range and functional plus thanks to a single or multi-spray pull-out shower. |

| Health: | Health: |
|---|--|
| Water quality must fulfil high demands. We preserve it by the use of special materials and ensure optimum hygiene. | WATER SAFE. Hitec functional core. Preserves water quality. Brass in contact with drinking water contains less than 0.3% lead. Surfaces in contact with drinking water do not have a nickel coating. |
| Safety: | Safety: Valve for shutting off the water inlet for a dishwasher or |
| Our fittings offer reliable product characteristics for long-term safe operation. | washing machine at the fitting. |
| Technology: | Technology: |
| Product characteristics that may | 4 Low-pressure fitting – |

4

for accordingly designed systems.

THE PHILOSOPHY, THAT GUIDES US COMES TO LIGHT IN EVERYTHING WE DO.

QUALITY WITHOUT COMPROMISE

HANSA supplies the best quality in the market: a commitment that we have set ourselves and is the standard on which customers base their evaluation. HANSA translates its passion and precision into reality – with products whose design, material, finish and technology continue to set new benchmarks. And we offer services for the benefit of all our market partners. Regardless of when, where and why we are needed, We offer a comprehensive service which starts with the planning stage, includes the joint development of effective solutions and continues even after you have taken delivery of your product.

AN ESTABLISHED INDUSTRY LEADER

HANSA has been active in this field for more than 100 years and is one of the leading companies in the industry. Success over such a long period is no coincidence but the result of commitment, experience and consistently sustainable company development.


AWARD-WINNING SPECIALIST TRADE PARTNER

A special award proves how well we fulfil these high requirements: in 2012, the readers of "markt intern", the business information service for German plumbing specialists, voted HANSA the "No. 1 specialist trade partner" for the 18th time in a row.

This vote of confidence in the plumbing fittings sector obviously also applies to kitchen fittings and all our other product ranges: HANSA is the partner you can rely on.

EXPERIENCE WATER

The HANSA brand stands for the idea to give form not just to the fittings but to water. An idea that hits home wherever there is water: around the world, beyond borders and geographies, in every area of life and work. We therefore always strive to create the perfect unity of design and functionality. This is reflected in our bathroom and kitchen fittings that are as functional as they are fascinating, thus making it possible to both utilise and experience water.



WE TREASURE What inspires us. Holistically. **Sustainably.**

SUSTAINABILITY AS A COMPANY PRINCIPLE

We have a special sense of responsibility for the precious resources with which we work on a daily basis. The basic principle of sustainability has always influenced our way of thinking and working, as well as all our products and production processes. We do not focus on individual steps, but rather on cycles, and always have the entire life cycle of a product in mind. We attach great importance to timeless designs that have their own style and do not follow the latest trends.

GREEN RESPONSIBILITY



The "Green Responsibility" label guarantees modern, ecologically sound HANSA technology, ensuring minimal water and energy usage and adherence to strict

international guidelines.

WATER PERFORMANCE

We understand products as the perfect combination of design and functionality. What is visible in front of the wall must be just as convincing as what is hidden inside the fitting or behind the wall. We are able to achieve this goal by combining a variety of skills. Each HANSA fitting is made up of the latest technology, recognised design skills and last but not least the excellent craftsmanship of our designers and engineers.

The end products are highly functional and provide added emotional value within the overall effective design.

INNOVATIONS FOR MORE COMFORT

HANSA is an industry trendsetter. Modern materials, progressive concepts for hidden and exposed products, new technical solutions that help to save water and energy: over the years, we have often been the first to launch important innovations. HANSA holds numerous national and international patents. This clearly illustrates the sustainable approach that drives us forward.

RESPONSIBILITY AND RESPECT

HANSA works exclusively with high-grade, durable materials, for example the dezincification-resistant brass MS 63, plastics with the German KTW and in many products the Water Safe Hi-tec functional core for maintaining existing drinking water quality.


The HANSA**PROTEC** system achieves a level of safety that goes beyond the legal requirements – while ensuring carefree and pure enjoyment.

WHEN WE REFER TO "PURE WATER", WE MEAN IT LITERALLY.



HANSA**PROTEC**: SAFEGUARDS THE QUALITY OF YOUR DRINKING WATER

Water in the kitchen is crucial for drinking, cooking and hygiene. It is therefore all the more important that we guarantee the high quality of your drinking water and help to put your mind at ease. Our new kitchen fittings from the HANSAPROTEC system play a valuable role in this. Firstly, HANSAPROTEC means: the high-grade, dezincification and corrosion-resistant brass alloy MS 63 is used for all water-bearing parts. But that is not everything: all brass parts which come into contact with drinking water have a lead content of less than 0.3 % and do not have a nickel coating. This means that HANSA products are well below statutory limits! The applied plastics comply with the German KTW (plastics in contact with drinking water) and further safeguard the high quality of your drinking water. Your drinking water remains safe and clean at all times. And because it is such a precious resource, all our fittings are designed for the most economical use of water. All the new HANSA kitchen fittings help to reduce water consumption to an eco-friendly 9 l/min.



INSTEAD OF OFFERING EVERYONE EVERYTHING. WE OFFER EVERYONE THE RIGHT THING.









HANSA LIVING

VERSATILE KITCHEN CONCEPTS



 The characteristic HANSA|LIVING series meet unique aesthetic and functional demands.

Various series designs and versions – e.g.
with pull-out showers and side operation

- enable the realisation of bespoke practical solutions.

- HANSA|LIVING series offer optimum functionality and perfect comfort.
- High-quality materials and innovative technologies guarantee maximum safety and drinking water hygiene.

HANSA HOME



Thanks to the ultra-modern functions, the **HANSA**|HOME series focus on the core products for classic kitchens.

The programme includes a wide selection of proven, universal range of fittings with

traditional and modern design elements.

- All the HANSA|HOME series combine comfort of use with top HANSA quality.
- High-quality materials ensure maximum safety and drinking water hygiene.
- A hot water stop offers additional safety with protection against scalding.



HANSA LIVING Modern, expressive, individual 12 HANSA**DESIGNO** HANSA**LIGNA** HANSA**STELA** HANSA**RONDA** NEW HANSAFIT electronic comfort 24

| HANSA HOME | Traditional, practical, universal | 26 |
|---------------------|-----------------------------------|----|
| I | nautional, practical, universar | |
| HANSA MIX | | 28 |
| HANSAPRADO | | 30 |
| HANSAFORM | | 32 |
| HANSA DISC | | 34 |
| HANSATWIST | | 36 |
| HANSA VANTIS | | 38 |
| HANSA PINTO | | 40 |
| HANSAPRIMO | | 42 |
| HANSAPOLO | | 44 |
| HANSAPICO | | 46 |

RANGE / SERVICE

| Overview of products | 48 |
|--|-------|
| HANSA – At your service around the world | 50 |
| HANSA – There is more to it | Cover |

14

16

18

20



MODERN EXPRESSIVE INDIVIDUAL












FASCINATINGLY BEAUTIFUL. EXTREMELY PRACTICAL. HANSA**DESIGNO**.

HANSA**DESIGNO** really justifies its name – as it is in a technical class of its own: the delicate body with an elegantly curved, high spout, with fine harmony in the form transitions and precisely executed details. But HANSA**DESIGNO** can do a lot more than just look pretty. Maximum flexibility due to the 360° swivel spout, ease of cleaning thanks to the minimum clearance and a hidden spray regulator mean it is just as functional as it is stylish. With the extremely successful combination of aesthetics and functionality, modernity and lasting value HANSA**DESIGNO** is and remains an iconic role model.





A special lever mechanism and small clearances help to significantly reduce the amount of required cleaning for HANSA**DESIGNO**.







ENJOYMENT AT THE HIGHEST LEVEL. HANSA**LIGNA**.

There is more to food than just the taste. And there is more to cooking than a recipe. If this is what you believe, HANSALIGNA offers a kitchen fitting designed to your taste and requirements. Thanks to its technical perfection, HANSALIGNA proves to be all-round value: ample space for pots and pans due to the high, 150° swivel spout, a high level of user friendliness and eco-friendly water consumption of just 9 l/min. Furthermore, the fitting is equipped with the HANSAPROTEC system to ensure your health and safety. The rational arguments are sufficiently convincing!

HANSALIGNA captivates not only your mind but also your senses: with elegant shapes, clear designs, first-class materials. Beautiful appearance combined with perfect functionality – resulting in exceptional enjoyment.





Clever design: a side-mounted operating lever not only looks extravagant – it is also very practical. The fitting always looks good, as water cannot drip from your hands onto the spout during operation.



The geometry of good style: HANSA**STELA** masters it. Completely different, but always clear forms like rectangles and circles are combined to create an unpretentious, distinct language of shapes. There is no way to "hide" sophisticated functionality in a simpler and more beautiful manner.



The slender, modern pin lever is unmistakable. It ensures simple yet precise use of HANSA**STELA**.

A STYLE STATEMENT: Hansa**stela**.



What a magical performance: HANSA**STELA** is the logical connection of classy design and consistent pragmatism. The wide, strictly geometric spout not only defines the style of the fitting but also its functionality. For greater flexibility, the spout can be swivelled by 150°. Measuring a generous 281 mm in height, it allows even high pots and vessels to be filled without difficulty.





The top-operated HANSA**RONDA** with swivel spout is alternatively available with a pull-out shower. A detachable special version is also available – extremely practical when HANSA**RONDA** is, e.g., to be installed in front of a window.









EXCITINGLY VERSATILE: HANSA**RONDA**.

Good cooking is only possible when everything is perfect, from the selected ingredients to the professional equipment. And the same applies to HANSARONDA, whose perfection comprises a combination of various factors. It is the design that initially appeals to the eye: HANSARONDA is available as a classical and proven top-operated fitting or with a sidemounted operating lever. The versions allow you to integrate HANSARONDA into various room and furnishing concepts. It is possible to suit all your individual tastes and requirements with just one series. The two versions not only offer an impressive appearance, but also enhance convenience. HANSARONDA offers sufficient space for bulky pots and pans and is quick and easy to use.



A SOUND DECISION: HANSA**RONDA**.



Relaxation you can enjoy with a clear conscience. HANSARONDA is therefore equipped with the new HANSAPROTEC system – for maximum safety and enjoyment of your drinking water. HANSARONDA also has a special sense of responsibility for precious resources: the water flow rate is just 9 l/min.

Luckily, the range of clever and highly practical pull-out showers has not been reduced but extended for HANSARONDA: the range offers the ideal solution for every application and situation.



Flexible: a smooth action pull-out shower is integrated in the swivel spout of the side-operated HANSARONDA. This allows you to also fill containers next to the sink.





The top-operated HANSARONDA is available with (fig. below left) or without (fig. above) a pull-out shower (fig. below left). The water spray strength can be adjusted from soft spray to powerful needle spray – depending on the object you wish to rinse or clean.



The side-operated version of HANSA**RONDA** with pull-out spout is also available with a hand shower that can be switched between soft and needle spray.

INNOVATIVE MULTI-TALENT: HANSA**FIT**

Thought-out to the smallest detail: HANSAFIT has two ergonomically designed, easy-grip levers with soft-touch surface finish via which you can easily adjust the flow rate of cold and hot water. The tall spout of HANSAFIT can be swivelled up 120° in adjustable steps. This provides ample space for pots and pans. Additional contactless sensory operation ensures the automatic control of pre-tempered water – ideal, e.g., for occasionally washing hands, ensuring optimum hygienic conditions. The water running time can be freely selected in various steps. The temperature is preset via the anthracite-coloured ring and shown in the display. The temperature display issues a warning if the water is too hot, thus ensuring optimum safety.



eco (() ((··)) [38°] ()



Extra comfort: The water temperature can be preset via adjusting ring for the contactless operation. The display always indicates the current temperature and warns of temperatures above 42°C.



Reassuringly safe: The electronic appliance shut-off valve (optional) only supplies water during the selected time period and closes automatically.





and also available with appliance shut-off valve.











TRADITIONAL, PRACTICAL, UNIVERSAL



Classic design and reliable functionality: HANSAMIX with a swivel spout.



The pull-out hand shower boasts a flexible and robust metal hose, which allows you to pull the shower head to wherever you need water. The two HANSA**MIX** standing fittings are also available with an appliance shut-off valve.

AT THE HEART OF EVERY GOOD KITCHEN: HANSA**MIX**.



All around flexibility: HANSA**MIX** as a wall-mounted fitting with a 120° swivel range.

HANSA**MIX** is one of the best known and most successful HANSA kitchen fittings. With its timeless elegance and proven components that are constantly refined with state-of-the-art technology, it is still considered to be the standard for functional kitchen fittings. HANSA**MIX** has stood the test of time and is still as popular as ever: As a fitting with HANSA**PROTEC** system mounted on the sink you can enjoy your drinking water with the peace of mind that comes with knowing it is in safe hands. The high-grade chrome, ease of use and the clever functional details ensure that HANSA**MIX** will become a classic in your kitchen, too.



design for everyday use. But not ordinary in any way: Hansa**prado**.

Kitchens can often be busy and hectic environments, demanding the most from the respective fittings. HANSA**PRADO** is a tried-and-tested solution that is able to keep pace without a hitch. Its ease of use is of particular advantage when the heat is on. The long spout can be freely swivelled 360° – making it flexible and practical while creating the necessary space for daily kitchen use. HANSA**PRADO** is simple, reliable – and not the slightest bit resentful: its robust surface finish can be cleaned quickly and efficiently, even if the cooking process got a bit out of hand.







Adaptable: the linear design of HANSA**PRADO** fits in with both modern and traditional kitchen designs.



FRESH AND CLEAR ELEGANCE: HANSA**FORM**.

Headstrong and very independent: this is how HANSAFORM. The soft flow of water is a complete, yet attractive contrast to the clear, angular shapes! The long lever is very user friendly and allows precise operation. The ample space for pots and pans ensures even greater comfort. The high quality of the finish makes it look exceptionally good. The long swivel spout is robust and cast in one piece; the HANSAPROTEC system guarantees the longevity of the fittings and safeguards your drinking water. All water-bearing parts are made from high-grade, durable materials to maintain existing quality of your drinking water. For example, the dezincification-resistant, corrosion-free brass MS 63, which has a lead content of less than 0.3% and is not nickel coated on parts that come into contact with drinking water, and plastics with the German KTW in the WATER SAFE Hi-tec functional core.







HANSA**FORM** is also available as a version with an appliance shut-off valve for even greater safety protection.



SEE. TOUCH. Relish. trust: Hansa**disc**.

HANSA**DISC** is appealing as well as satisfying. With its specific body and long, softly curved lever it is a fitting whose elegant flowing shape is as easy on the eye as it is on your hands. Reassuring to know – and yet another reason to trust HANSA**DISC**: as a fitting equipped with the HANSA**PROTEC** system, it guarantees healthy and carefree drinking water enjoyment. The optionally available version with appliance shut-off valve provides an additional safety feature. Pragmatic benefits, such as the robust, easy-to-clean surfaces and 150° swivel spout, all add to the good impression.





34





Regardless of whether the kitchen unit is located in front of a wall or in the middle of a room: the exceptional lever ensures that HANSA**DISC** is a real eye-catcher.

EVERY BIT AS CLASSY AND ELEGANT AS A CONTEMPORARY KITCHEN: HANSA**TWIST**.

Size does not determine the usefulness of a fitting! With its small, robust brass body and its slender, cast spout, HANSA**TWIST** appears graceful and serene, but actually it provides some much needed support in the kitchen. Particularly important: thanks to the HANSA**PROTEC** system, the fitting plays a key role in safeguarding the high quality of your drinking water. It is not just the aesthetic appeal but also the comfort rich functionality of the smooth operating lever which allows you to regulate the water quantity and temperature precisely with both versions. Adding depth and interest to a contemporary kitchen: that is HANSA**TWIST**.











Extra comfortable: HANSATWIST with a lever loop shape is not only visually striking but is also particularly pleasant to touch. Offering you a distinctive advantage when it comes to ergonomics and ease of use. HANSATWIST with a lever loop shape provides long-lasting pleasure, regardless of which generation you belong to.



ALWAYS A GOOD CHOICE: HANSA**VANTIS**.

Very elegant at the rim of the sink: the slim, linear outer design of HANSAVANTIS is a direct expression of a sophisticated lifestyle. Its elegant simplicity and the clear, cylindrical forms make it a classic in modern kitchen culture. Thanks to the two lever versions – a solid metal lever and a distinctive pin lever – it perfectly emphasises the respective style of the kitchen. Just as charming as it is practical: the side-operated HANSAVANTIS STYLE. Thanks to its high, 150° swivel spout, it is perfect for practical tasks, like filling high receptacles in a stylish and elegant manner.

Equipped with the HANSA**PROTEC** system, HANSA**VANTIS** guarantees the high quality of your drinking water and helps to put your mind at ease.



The solid lever version of HANSAVANTIS is a timeless classic.









The HANSA**VANTIS** version with appliance shut-off valve offer additional safety in case appliances, e.g. a dishwasher, are connected to the cold water pipe.





With HANSAVANTIS STYLE the characteristic slender pin lever is located at the side – for even greater space for hands and pans underneath the spout.





MODERN LOOK. TRADITIONAL VALUES: HANSA**PINTO**.

Taking a back seat is not in its nature. With its distinctive lever, clear geometrical shapes and bold angular lines, HANSA**PINTO** is a real eye-catcher. It is particularly at home in a modern and fresh kitchen design. But not only its design is contemporary: Water and energy consumption can be reduced, if required. Moreover, due to the high-grade chrome of the solid metal body, the detailed, high-quality design and, in particular, the HANSA**PROTEC** system for maintaining existing drinking water quality, HANSA**PINTO** will provide you with enjoyment for many years to come.







Quality in the detail: Solid metal lever, dezincification-free brass body and a high-quality assembly technique preserve the value of your HANSA**PINTO**.



Looks good and is fun to use: HANSA**PRIMO** with its elevated swivel spout (fig. above). If other appliances, e.g. a dishwasher, are connected to the cold water pipe, the HANSA**PRIMO** version with appliance shut-off valve offers additional safety (fig. right).



WITH THE GREATEST PLEASURE: HANSA**PRIMO**.

In terms of the design, quality and practical value: HANSAPRIMO is a feel-good fitting. Its design has an all-round positive effect with the flat lever and the long swivel spout, whose upward movement makes a bold style statement. The robust materials, the high-quality finish and the ultra-safe internal components are also a joy to use: to ensure ultimate drinking water quality HANSAPRIMO is equipped with the HANSAPROTEC system.





KEEPS YOUR KITCHEN Young: Hansa**polo**.

HANSA**POLO** is a fitting that you will like immediately – and will continue to do so for many years to come. This is down to the fresh and pleasing design, but particularly also as a result of the exceptional HANSA quality: from the robust body made from dezincification-resistant brass MS 63, through the high-quality lever to the HANSA**PROTEC** system for ideal drinking water hygiene. Like all Hansa fittings, HANSA**POLO** has a high-quality and easy-to-clean chrome finish – an advantage that ensures a youthful shine even after many years of use.





The sum of its benefits ensures the experience: The version with appliance shut-off valve offers additional comfort and safety.







Despite its compact size, its priceperformance ratio is second to none: HANSA**PICO**, you just have to love it!



SMALL BUT FULL OF CHARACTER: HANSA**PICO**.

HANSAPICO exudes a sense of serenity. And this not only applies to its carefree, cheerful and positive nature! HANSAPICO makes it easy to enjoy your kitchen: the materials, technology and finish are – as with all HANSA products – dependable, robust and durable. As the charming fitting is equipped with the HANSAPROTEC system, there is no need to worry about the quality of your drinking water. And if you are looking to find all these benefits at a favourable price, HANSAPICO is the right choice for you.





HANSADESIGNO



From page 14

HANSARONDA

From page 20.

HANSARONDA

sink mixer, DN 15

5539 2273 chrome Detachable fitting,

pressure hoses projection: 200 mm

HANSAMIX

From page 28.

connection via flexible

single-lever, one-hole

HANSA DESIGNO single-lever, one-hole sink mixer, DN 15 5101 2273 chrome 5101 2277* chrome lever with glass inlay, black 5101 2278* chrome lever with glass inlay, white connection via flexible pressure hoses projection: 200 mm

HANSARONDA

single-lever, one-hole

sink mixer, DN 15

5490 2273 chrome connection via flexible

pressure hoses 5525 1103 chrome #

projection: 189 mm

HANSARONDA

single-lever, one-hole

sink mixer, DN 15

0334 2273 chrome extractable hand spray

connection via flexible

pressure hoses projection: 200 mm

connection via copper pipes

HANSADESIGNO single-lever, one-hole sink mixer, DN 15 5102 1173 chrome ***** 5102 1177* chrome lever with glass inlay, black 🗲 5102 1178* chrome lever with glass inlay, white # for open hot water heaters connection via copper pipes projection: 200 mm



HANSARONDA single-lever, one-hole sink mixer, DN 15 5491 2273 chrome extractable hand spray, connection via flexible pressure hoses projection: 217 mm



HANSALIGNA

From page 16.

HANSARONDA single-lever, one-hole sink mixer, DN 15 5491 2283 chrome extractable hand spray. connection via flexible pressure hoses projection: 221 mm



HANSASTELA

From page 18.

HANSALIGNA Single-lever, one-hole sink mixer, DN 15 5528 2203 chrom connection via flexible pressure hoses projection: 189 mm



HANSARONDA single-lever, one-hole sink mixer. DN 15 5523 1103 chrome 🗲 with swivel spout, extractable hand spray connection via copper pipes projection: 221 mm

HANSAFIT



NEW From page 24.



HANSAFIT Hybrid electronic one-hole sink mixer, DN 15 6523 2213 chrome connection via flexible pressure hoses projection: 193 mm

single-lever, one-hole sink mixer, DN 15

0314 2273 chrome

projection: 200 mm

pressure hoses

connection via flexible



H A N S A **S T E L A** single-lever, one-hole sink mixer, DN 15 5711 2273 chrome connection via flexible pressure hoses projection: 170 mm



HANSARONDA single-lever, one-hole sink mixer, DN 15 0312 1173 chrome # connection via copper pipes projection: 200 mm



sink mixer, DN 15 pressure hoses projection: 193 mm





HANSAMIX single-lever, one-hole sink mixer, DN 15 0121 1173 chrome # with appliance shut-off valve, for open hot water heaters. connection via copper pipes projection: 203 mm

HANSAPRADO



HANSA**PRADO** single-lever, one-hole sink mixer, DN 15 0148 2273 chrome connection via flexible pressure hoses projection: 224 mm



HANSAMIX single-lever, one-hole sink mixer, DN 15 0138 2273 chrome plastic hand shower, chrome 0138 2273 82 white plastic hand shower, white extractable hand spray, connection via flexible pressure hoses

projection: 235 mm



HANSAPRADO wall-mounted, single-lever sink mixer, DN 15 0969 2183 chrome projection: 200 mm







HANSAMIX single-lever, one-hole sink mixer, DN 15 0139 2173 chrome with appliance shut-off valve, extractable hand spray, connection via copper pipes projection: 235 mm



HANSAMIX single-lever, one-hole sink mixer, DN 15 0136 1173 chrome for open hot water heaters, extractable hand spray, connection via copper pipes projection: 235 mm



single-lever, one-hole sink mixer, DN 15 0114 2273 chrome 0114 2273 82 white 0114 2273 87 mocca connection via flexible pressure hoses projection: 203 mm

.....

HANSAMIX

wall-mounted,

0169 2283 chrome

projection: 311 mm

shut-off valve

single-lever basin/sink mixer, DN 15

eccentric connections, with



HANSARONDA

sink mixer, DN 15

0338 2273 chrome extractable hand spray

connection via flexible

pressure hoses projection: 200 mm

single-lever, one-hole

HANSAMIX single-lever, one-hole sink mixer, DN 15 0112 1173 chrome # for open hot water heaters. connection via copper pipes projection: 203 mm



H A N S A **R O N D A**

HANSAMIX single-lever, one-hole sink mixer. DN 15 0115 2273 chrome with appliance shut-off valve, connection via flexible pressure hoses projection: 203 mm





From page 30.

HANSAMIX

wall-mounted,

0169 2183 chrome

projection: 300 mm

basin/sink mixer. DN 15

single-lever

HANSAFORM



From page 32.



HANSAFORM single-lever, one-hole sink mixer, DN 15 4914 2203 chrome connection with flexible pressure hoses 4912 1103 chrome 🗲 connection via copper pipes projection: 199 mm





From page 36

xxxx xxx3 = solid lever xxxx xxx5 = loop lever

HANSAVANTIS



From page 38.



HANSATWIST single-lever, one-hole sink mixer, DN 15 0914 2283 chrome connection with flexible pressure hoses 0912 1183 chrome # connection via copper pipes projection: 199 mm



sink mixer, DN 15 4915 2203 chrome with appliance shut-off valve. connection with flexible pressure hoses , projection: 199 mm



HANSATWIST single-lever, one-hole sink mixer, DN 15 0914 2285 chrome connection with flexible pressure hoses 0912 1185 chrome # connection via copper pipes projection: 199 mm



HANSADISC

From page 34.

HANSATWIST single-lever, one-hole sink mixer, DN 15 0915 2203 chrome with appliance shut-off valve, connection with flexible pressure hoses projection: 199 mm



HANSADISC

single-lever, one-hole

connection with flexible

sink mixer, DN 15

0123 2274 chrome

projection: 202 mm

pressure hoses

HANSADISC

HANSATWIST

single-lever

wall-mounted,

0969 2193 chron

sink mixer, DN 15

projection: 232 mm

Single-lever, one-hole

connection via copper pipes projection: 202 mm

sink mixer, DN 15

0129 1174 chrome 🗲

single-lever, one-hole sink mixer, DN 15 0915 2205 chrome with appliance shut-off valve, connection with flexible pressure hoses projection: 199 mm



HANSAVANTIS STYLE wall-mounted. single-lever sink mixer, DN 15 5259 2203 chrome with appliance shut-off valve. connection with flexible pressure hoses

HANSAPRIMO



From page 42.





single-lever, one-hole





single-lever, one-hole sink mixer. DN 15 4948 2203 chrome connection with flexible pressure hoses proiection: 210 mm



From page 46.

connection via copper pipes projection: 210 mm



HANSAPICO single-lever, one-hole sink mixer, DN 15



HANSADISC single-lever, one-hole sink mixer, DN 15 0131 2274 chrome with appliance shut-off valve, connection with flexible pressure hoses projection: 202 mm



HANSATWIST wall-mounted, single-lever sink mixer, DN 15 0969 2195 chrome projection: 232 mm



HANSA**VANTIS** single-lever, one-hole sink mixer, DN 15 projection: 200 mm



HANSAVANTIS STYLE single-lever, one-hole sink mixer, DN 15 5262 1107 chrome # with appliance shut-off valve, connection via copper pipes projection: 200 mm

HANSAPRIMO

4950 2203 chrome

projection: 210 mm

pressure hoses

single-lever, one-hole sink mixer, DN 15

connection with flexible

with appliance shut-off valve,



HANSAVANTIS

single-lever, one-hole

sink mixer, DN 15

5255 2277 chrome connection with flexible

projection: 200 mm

pressure hoses

HANSAPINTO





From page 44.





HANSAPOLO single-lever, one-hole sink mixer, DN 15 5148 2283 chrome connection with flexible pressure hoses projection: 205 mm



HANSAPOLO single-lever, one-hole sink mixer, DN 15 5159 1183 chrome **#** connection via copper pipes projection: 205 mm



HANSAPOLO single-lever, one-hole sink mixer, DN 15 5266 2203 chrome with appliance shut-off valve, connection with flexible pressure hoses projection: 205 mm





4608 2203 chrome connection via flexible pressure hoses projection: 210 mm





HANSAVANTIS STYLE single-lever, one-hole sink mixer, DN 15 5248 2277 chrome connection with flexible



projection: 200 mm



5262 1103 chrome **#** with appliance shut-off valve, connection via copper pipes





HANSAPRIMO HANSAPRIMO single-lever, one-hole sink mixer, DN 15 4949 1103 chrome #

HANSA – THERE FOR YOU, WHEREVER YOU ARE.

HANSA Head Office

HANSA Metallwerke AG Sigmaringer Str. 107 70567 Stuttgart Germany Tel.: +49 711 1614 0 Fax: +49 711 1614 368 info@hansa.de

1. HANSA Germany

HANSA Metallwerke AG Customer Service Centre Sigmaringer Str. 107 70567 Stuttgart Tel.: +49 711 1614 888 Fax: +49 711 1614 801 kundenzentrum@hansa.de

Rediscover water. Take a look. www.aquapunkt.com

AQUAPUNKT

2. HANSA Europe

HANSA Austria GmbH AT-5013 Salzburg Tel.: +43 662 433 1000 Fax: +43 662 433 10020 office@hansa.at

Hansa Belgium BVBA-SPRL BE-3540 Herk-de-Stad Tel.: + 32 (0)13 35 36 10 Fax: + 32 (0)13 66 46 86 info@hansa-belgium.be

HANSA Česko s.r.o. CZ-331 41 Kralovice Tel.: +420 373302113 Fax: +420 373396260 Hansa.cesko@hansa.cz

Hansa France SARL FR-67038 Strasbourg Cedex Tel.: +33 (0)3 88 78 88 00 Fax: +33 (0)3 88 76 55 32 info@hansa.fr

Hansa España, S.A.U. ES-08901 – L'Hospitalet de Llobregat Barcelona Tel.: +34 93 637 4460 Fax: +34 93 637 4568 info@hansa.es

HANSA Italiana S.r.l. IT-37014 Castelnuovo del Garda (VR) Tel.: +39 0 45 7575333 Fax: +39 0 45 7571258 hansaitaliana@hansa.it

HANSA Nederland B.V. NL-3861 MA Nijkerk Tel.: +31 33 2 463 463 Fax: +31 33 2 463 431 info.nl@hansa.com

HANSA Polska Sp. zo. o PL-46-300 Olesno Tel.: +48 34 350 9200 Fax: +48 34 350 9245 Infolinia: 800 518 469 hansa@hansa.pl

HANSA Russia RU-127566 Moskau Tel.: +7 985-768-52-03 info@hansa-russia.ru

3. HANSA Asia

HANSA Representative Office China HuangPu District 200002 Shanghai, China Tel.: +86 21 6335 1886 Fax: +86 21 6335 1661 williamchen@hansa-sh.com

HANSA – always there for you.

HANSA Head Office

HANSA Metallwerke AG Sigmaringer Str. 107 70567 Stuttgart Tel.: +49 711 1614 0 Fax: +49 711 1614 368 Customer Service Centre Tel.: +49 711 1614 888 Fax: +49 711 1614 801 info@hansa.de

AQUAPUNKT

Rediscover water. Visit us in Stuttgart. www.aquapunkt.com

www.hansa.com

LEGAL NOTICE Publisher: HANSA Metallwerke AG, Stuttgart

Concept and layout: kainz_werbeagentur, Lindau

Litho: Lösch MedienManufaktur, Waiblingen Print: Druckhaus Waiblingen

Photos: Kuhnle+Knödler, Volker Schrank

We also wish to thank the following people and companies for their support: zeyko Küchengalerie, Mönchweiler Alno AG, Pfullendorf ART.E Living, Höchst Küchenstudio Wurst, Stockach

All rights reserved. The production of articles is subject to written authorisation from HANSA and only if Hansa is mentioned as the author. Technical changes and modifications in the design of products reserved. Deviations in colour due to the printing process are possible. Range and technical details subject to change. Errors and omissions excepted.



a member of OCESGroup